RESULTS SUMMARY



Competition Date: Tuesday 19th March 2024.

Competition Name: School Games Year 5-6 Girls' Football.

GOLD	Wandsworth – Rutherford House School
SILVER	Bexley – Dulverton Primary School
BRONZE	Kingston – Latchmere School

Position	Borough	School
4 th	Lewisham	Pregendergast Ladywell School
= 5 th	Lambeth	Julian's School
	Haringey	Channing School
	Islington	Yerbury Primary School
	Redbridge	Nightingale Primary School
= 9 th	Sutton	Cheam Park Farm Junior School
	Havering	Hacton Primary School
	Bromley	Southborough Primary School
	Waltham Forest	St Mary's Catholic Primary Schoo
= 13 th	Greenwich	Invicta Primary School
	Hillingdon	Warrender Primary School
	Ealing	Fielding Primary School
	Barking & Dagenham	Roding Junior School
= 17 th	Richmond	St Mary Magdalene CofE Primary School
	Croydon	Heavers Farm Primary School
	Harrow	St Teresa's Catholic Primary Scho
	Brent	St Robert Southwell Catholic Primary School
= 21 st	Tower Hamlets	Gatehouse School
	Enfield	The Raglan Junior School
	Westminster	St Joseph's RC Primary School
	Hackney	Betty Layward Primary School
= 25 th	Southwark	Bird in Bush School
	Barnet	Martin Primary School
	Newham	Gainsborough Primary School
	Merton	Bishop Gilpin CofE Primary Schoo
= 29 th	Hounslow	Crane Park Primary School
	Kensington & Chelsea	Colville Primary School
	Hammersmith & Fulham	St Stephen's CE Primary School
	Camden	St Mary & St Pancras School






To view full results please see below:

RESULTS	SHEET												
Kingston Score Poin	Barnut- Score		/ጠ ere Point	Lewiham	Points	Enfield Score	Points	Havening Score	Points	lansington e c	helsea	Croydon	
	0-2			2-1	3	0-1	Ø	0-0	1	0.3			Points
2-0 3	-	Ø-	0 1	2-0	3		3		1	0-0	1	1-0	3
0-0 1	0-0	1		3-1	3		1		Ø	0-2	0	2-0	3
		0 1-3				0-1					0	0-2	Ø
					3			0-0	1		1	and the second second	1.
0-01			0		1		1	1 0	2	0-1	0		0
			2				1		13	0 0	1	0-0	1
1-0 3	0-1	3 0-	2 4	12-0	5	0-0	7	1-0	10	0-0	3		8
			age 1										
					-								
	$\begin{array}{c ccccccccccccccccccccccccccccccccccc$	Score Parts Score $Q - Q$ $1 - Q$ $Q - Q$ $2 - Q$ $Q - Q$ $1 - Q$ $Q - Q$ $1 - Q$ $Q - Q$ $1 - Q$ $Q - Q$	Rington Barry Barry Milhagd Bore Poins Bore Bore Poins Bore Poins Bore Poins Bore Poins Bore Poins Poins Bore Poins Poins	Kington Barnet Hilbington Some Parts Some Parts $0 - 2$ 0 $0 - 0$ 1 $2 - 0$ 3 $0 - 0$ 1 $0 - 0$ 1 $0 - 0$ 1 $1 - 2$ $0 - 0$ 1 $0 - 0$ 1 $1 - 2$ $0 - 0$ 1 $0 - 0$ 1 $0 - 0$ 1 $0 - 0$ 1 $0 - 0$ $1 - 0$ 3 $0 - 1$ $0 - 0$ 1 $0 - 0$ 1 $0 - 0$ 1 $0 - 0$ $1 - 0$ 3 $0 - 0$ 1 $1 - 0$ 3 $1 - 0$ 3 $0 - 1$ $0 - 0$ $0 - 2$ 0	$\begin{array}{c c c c c c c c c c c c c c c c c c c $	$\begin{array}{c c c c c c c c c c c c c c c c c c c $	$\begin{array}{c c c c c c c c c c c c c c c c c c c $	$\begin{array}{c c c c c c c c c c c c c c c c c c c $	$\begin{array}{c c c c c c c c c c c c c c c c c c c $	$\begin{array}{c c c c c c c c c c c c c c c c c c c $	$\begin{array}{c c c c c c c c c c c c c c c c c c c $	$\begin{array}{c c c c c c c c c c c c c c c c c c c $	$\begin{array}{c c c c c c c c c c c c c c c c c c c $


Group A





<u>Group B</u>


	JLTS SHEET	GROUP B		
Haringey Haringey Haringey Haringey Kalitham Forch 2 - O Break 2 - O Camdan 1 - O Break 1	$\begin{array}{c c c c c c c c c c c c c c c c c c c $	$\begin{array}{c ccccccccccccccccccccccccccccccccccc$	$\begin{array}{c c c c c c c c c c c c c c c c c c c $	$\begin{array}{c c} \hline Barrier Bar$





<u>Group C</u>


FUELDE SHEEP Impair in the intervention of the interventi			GROUP C	-		
	Lambeth Ealing Hartbu Neuham Liebhnindte- Liebhnindte- Liebhnindte- kamadamah Vanuham	$\begin{array}{c c c c c c c c c c c c c c c c c c c $	$\begin{array}{c ccccccccccccccccccccccccccccccccccc$	$\begin{array}{c ccccccccccccccccccccccccccccccccccc$	$ \begin{array}{c ccccccccccccccccccccccccccccccccccc$	$\begin{array}{c ccccccccccccccccccccccccccccccccccc$





<u>Group D</u>

	Score	Points			Southw Score	Points	0 Wardswy Score	2014h Points	Rith M Score	Points	TOWE H	Amiletz Points	Kouns la Score	Points	Bex-ley Score	Points	
Sutton Greenwich	2-0	3.	0-2	0	0-1	0	2-0	3.	0-0	1	0-0	Ø	0-3	Ø	0-0	3	
Southwark	1-0	3-	2-0	3	0 -	W	2-0	3	0-0	T	1-0	3.	0-0	61	2-0	3	
Wandsworth	0-2	Ő	1-1	1	0-2	Ø		-	0-0	the second	0-1	Ø	0:-3	0	0-0	1	
	0-0	1	0-0	1	0.0	1	0-0			0	0-1	0	0-1	0	1-0	3	
Towe Hamlak	0-0	1.	1-0	3	0-1	Ø	1-0	3.	1-0	3	1.0	12	0-1	0	3-1	3	
Hounstow	3-0	3.	1-0	3	0.0	1	3-0		1-0	3	1-0	3	0.1	0	2-0	3	
BEXLEY TOTAL TINAL POSITION	0-0	1-	0-1	Ø	0-2	02	0-0	В	0-1	0	1-5	1 T	0 - 2	1		17	





Knockout Bracket

